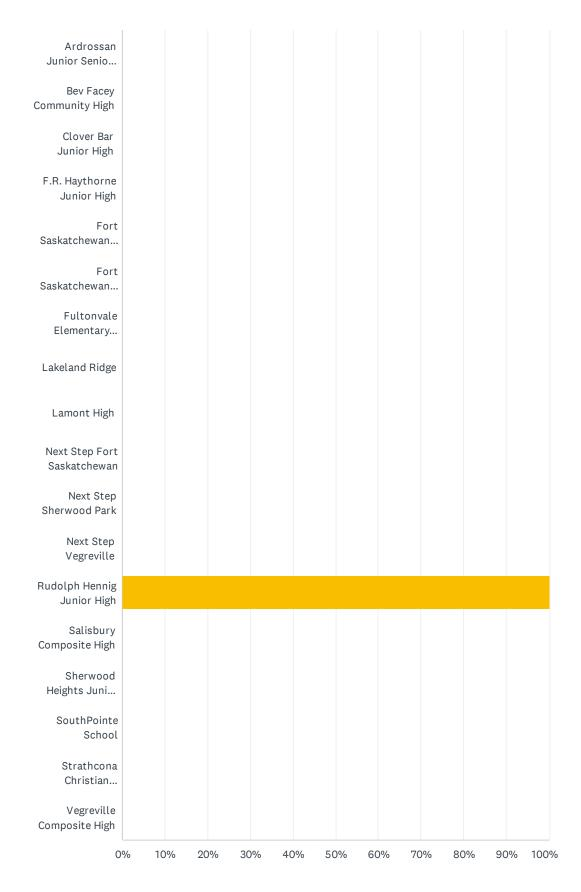
Q1 What school do you currently attend?

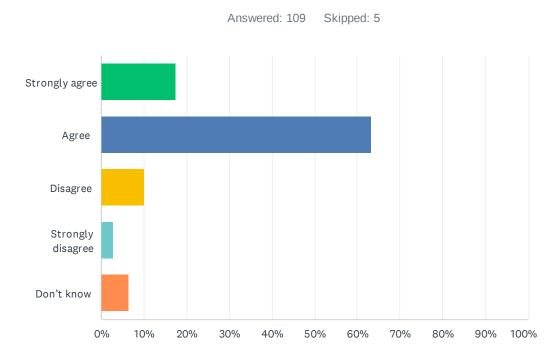
Answered: 114 Skipped: 0

2023-24 EIPS Annual Feedback Survey: For Students



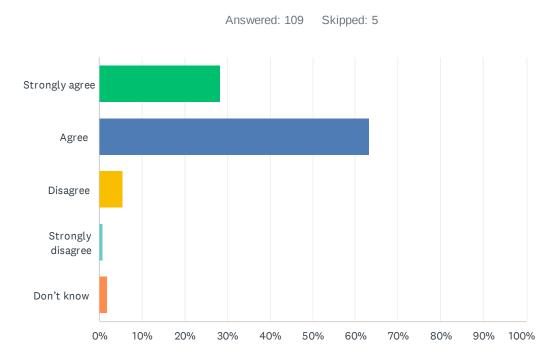
2023-24 EIPS Annual Feedback Survey: For Students

ANSWER CHOICES	RESPONSES	
Ardrossan Junior Senior High	0.00%	0
Bev Facey Community High	0.00%	0
Clover Bar Junior High	0.00%	0
F.R. Haythorne Junior High	0.00%	0
Fort Saskatchewan Christian	0.00%	0
Fort Saskatchewan High	0.00%	0
Fultonvale Elementary Junior High	0.00%	0
Lakeland Ridge	0.00%	0
Lamont High	0.00%	0
Next Step Fort Saskatchewan	0.00%	0
Next Step Sherwood Park	0.00%	0
Next Step Vegreville	0.00%	0
Rudolph Hennig Junior High	100.00%	114
Salisbury Composite High	0.00%	0
Sherwood Heights Junior High	0.00%	0
SouthPointe School	0.00%	0
Strathcona Christian Academy Secondary	0.00%	0
Vegreville Composite High	0.00%	0
TOTAL		114



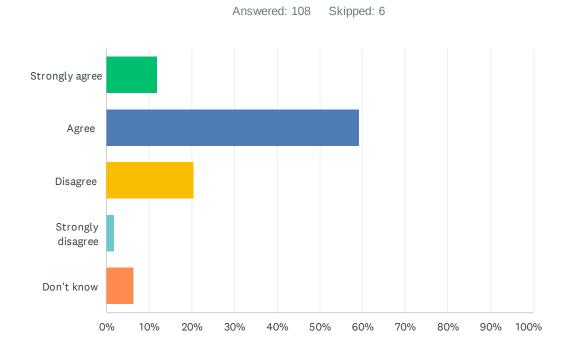
Q2 At school, my individual learning needs are met.

ANSWER CHOICES	RESPONSES	
Strongly agree	17.43%	19
Agree	63.30%	69
Disagree	10.09%	11
Strongly disagree	2.75%	3
Don't know	6.42%	7
TOTAL		109



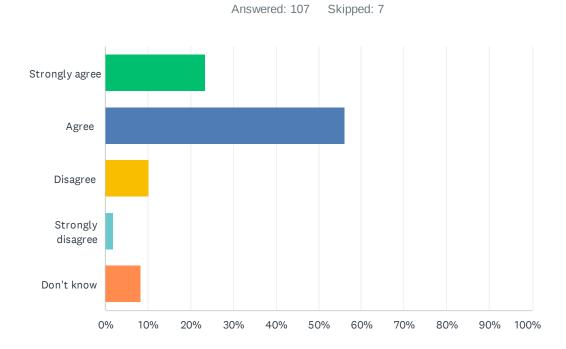
Q3 At school, I'm encouraged to do my best.

ANSWER CHOICES	RESPONSES	
Strongly agree	28.44%	31
Agree	63.30%	69
Disagree	5.50%	6
Strongly disagree	0.92%	1
Don't know	1.83%	2
TOTAL		109



Q4 I'm demonstrating growth in literacy.

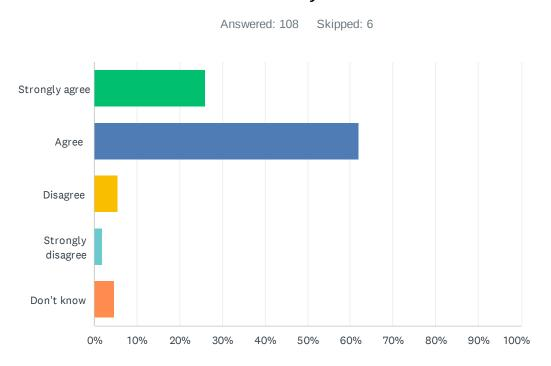
ANSWER CHOICES	RESPONSES	
Strongly agree	12.04%	13
Agree	59.26%	64
Disagree	20.37%	22
Strongly disagree	1.85%	2
Don't know	6.48%	7
TOTAL		108



ANSWER CHOICES	RESPONSES	
Strongly agree	23.36%	25
Agree	56.07%	60
Disagree	10.28%	11
Strongly disagree	1.87%	2
Don't know	8.41%	9
TOTAL		107

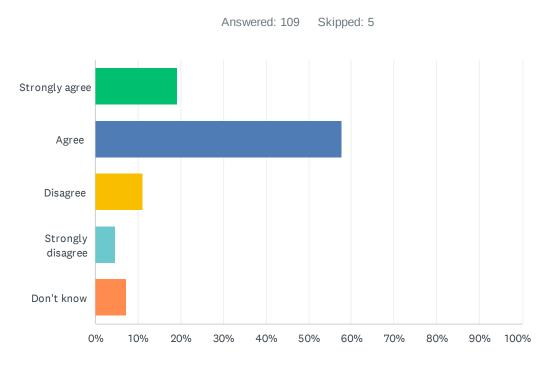
Q5 I'm demonstrating growth in numeracy.

Q6 I have an understanding of First Nations, Métis and Inuit culture and history.



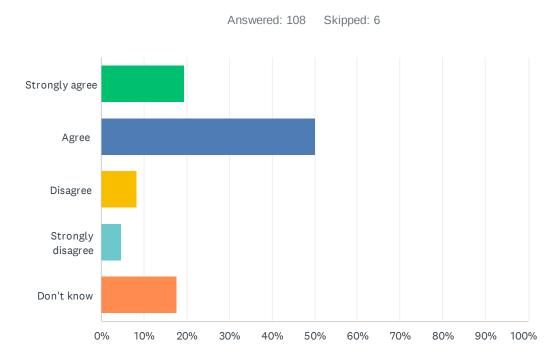
ANSWER CHOICES	RESPONSES	
Strongly agree	25.93%	28
Agree	62.04%	67
Disagree	5.56%	6
Strongly disagree	1.85%	2
Don't know	4.63%	5
TOTAL		108

Q7 I'm learning the knowledge, skills and attitudes necessary to be successful in life.



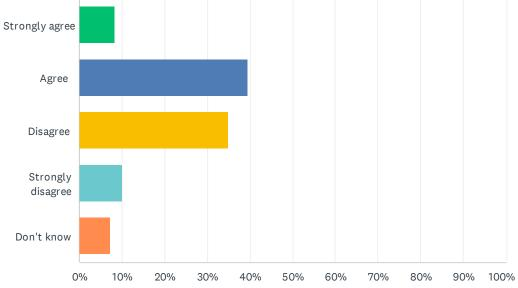
ANSWER CHOICES	RESPONSES	
Strongly agree	19.27%	21
Agree	57.80%	63
Disagree	11.01%	12
Strongly disagree	4.59%	5
Don't know	7.34%	8
TOTAL		109

Q8 I feel supported by my school as I prepare for life beyond high school.



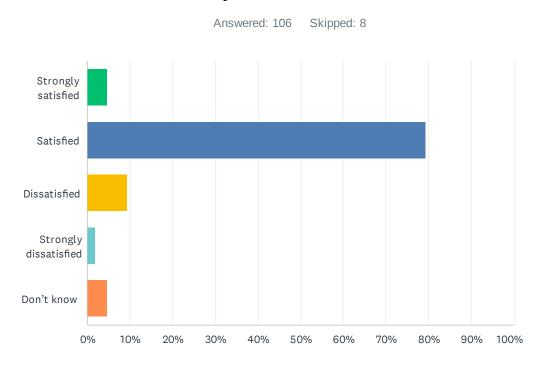
ANSWER CHOICES	RESPONSES
Strongly agree	19.44% 21
Agree	50.00% 54
Disagree	8.33% 9
Strongly disagree	4.63% 5
Don't know	17.59% 19
TOTAL	108

Q9 I find my school work interesting and am engaged in my learning. Answered: 109 Skipped: 5



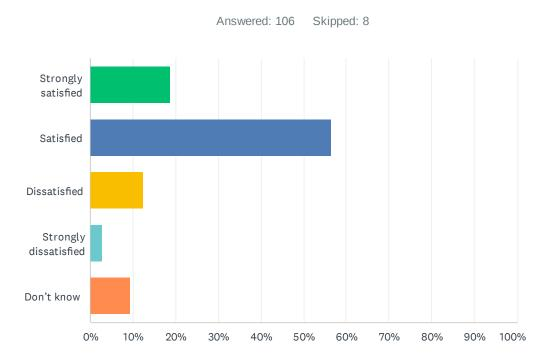
ANSWER CHOICES	RESPONSES
Strongly agree	8.26% 9
Agree	39.45% 43
Disagree	34.86% 38
Strongly disagree	10.09% 11
Don't know	7.34% 8
TOTAL	109

Q10 How satisfied are you with the quality of education you're receiving at your school?

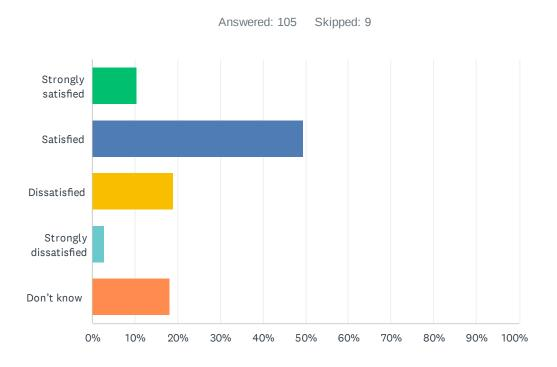


ANSWER CHOICES	RESPONSES	
Strongly satisfied	4.72%	5
Satisfied	79.25%	84
Dissatisfied	9.43%	10
Strongly dissatisfied	1.89%	2
Don't know	4.72%	5
TOTAL		106

Q11 How satisfied are you with the quality of teaching you're receiving?



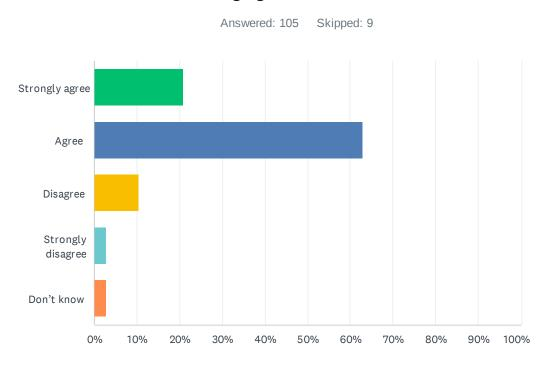
ANSWER CHOICES	RESPONSES
Strongly satisfied	18.87% 20
Satisfied	56.60% 60
Dissatisfied	12.26% 13
Strongly dissatisfied	2.83% 3
Don't know	9.43% 10
TOTAL	106



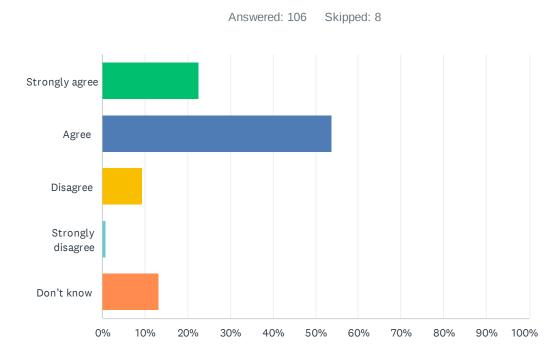
Q12 How satisfied are you with the leadership at your school?

ANSWER CHOICES	RESPONSES	
Strongly satisfied	10.48%	11
Satisfied	49.52%	52
Dissatisfied	19.05%	20
Strongly dissatisfied	2.86%	3
Don't know	18.10%	19
TOTAL		105

Q13 My school encourages students to be responsible, respectful and engaged citizens.



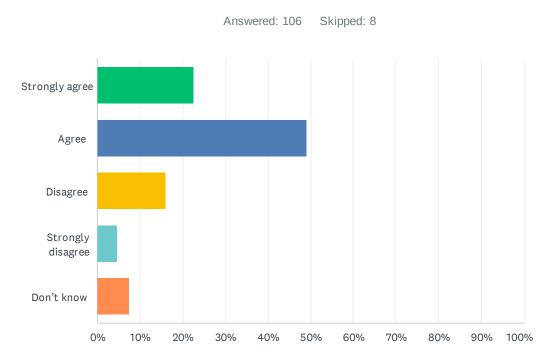
ANSWER CHOICES	RESPONSES	
Strongly agree	20.95%	22
Agree	62.86%	66
Disagree	10.48%	11
Strongly disagree	2.86%	3
Don't know	2.86%	3
TOTAL		105



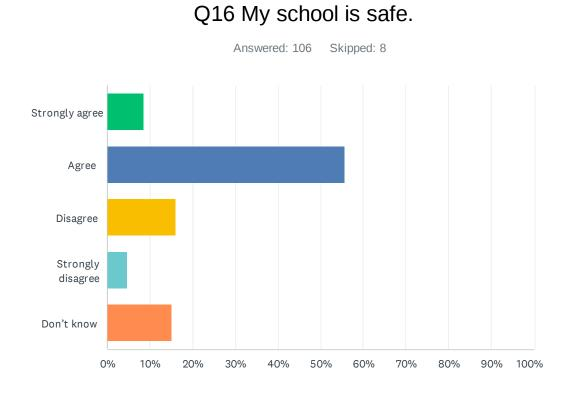
Q14 The staff at my school care about me.

ANSWER CHOICES	RESPONSES	
Strongly agree	22.64%	24
Agree	53.77%	57
Disagree	9.43%	10
Strongly disagree	0.94%	1
Don't know	13.21%	14
TOTAL		106

Q15 My school expects students to behave responsibly, and if not, they're dealt with fairly.

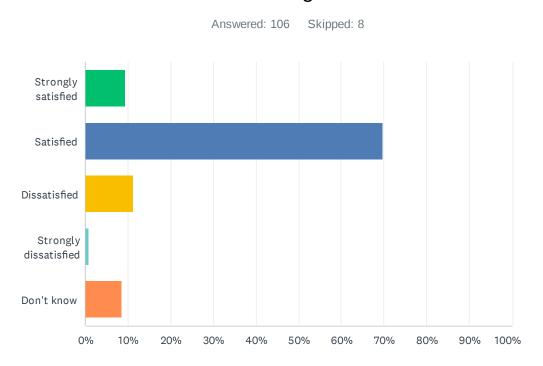


ANSWER CHOICES	RESPONSES	
Strongly agree	22.64%	24
Agree	49.06%	52
Disagree	16.04%	17
Strongly disagree	4.72%	5
Don't know	7.55%	8
TOTAL		106



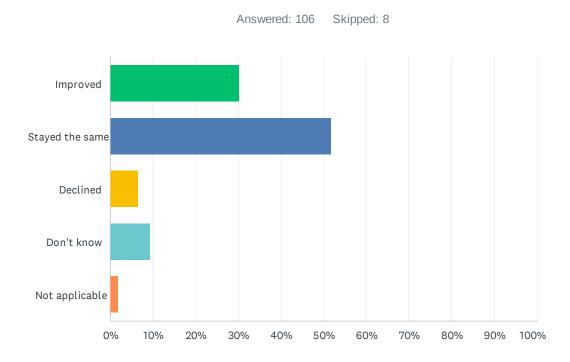
ANSWER CHOICES	RESPONSES
Strongly agree	8.49% 9
Agree	55.66% 59
Disagree	16.04% 17
Strongly disagree	4.72% 5
Don't know	15.09% 16
TOTAL	106

Q17 How satisfied are you with the resources available to support your learning?

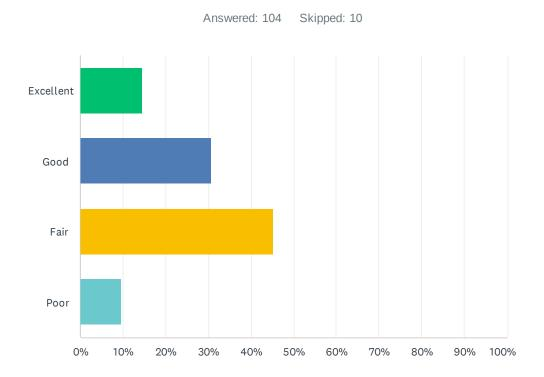


ANSWER CHOICES	RESPONSES
Strongly satisfied	9.43% 10
Satisfied	69.81% 74
Dissatisfied	11.32% 12
Strongly dissatisfied	0.94% 1
Don't know	8.49% 9
TOTAL	106

Q18 In your opinion, has the quality of education you've experienced improved, stayed the same or declined in the past three years?



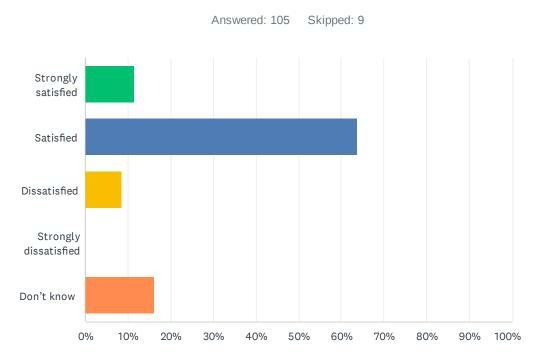
ANSWER CHOICES	RESPONSES
Improved	30.19% 32
Stayed the same	51.89% 55
Declined	6.60% 7
Don't know	9.43% 10
Not applicable	1.89% 2
TOTAL	106



Q19 How do you rate the physical condition of your school?

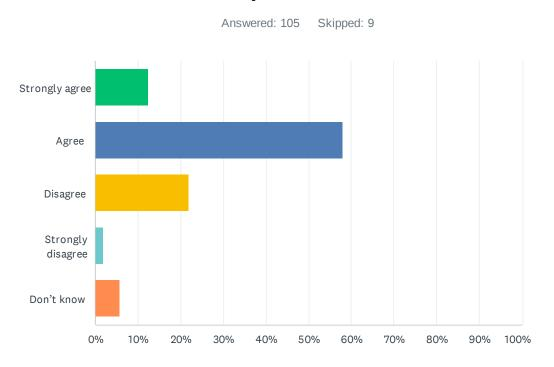
ANSWER CHOICES	RESPONSES	
Excellent	14.42%	15
Good	30.77%	32
Fair	45.19%	47
Poor	9.62%	10
TOTAL		104

Q20 How satisfied are you with the opportunities provided for your parents and caregivers to be involved in your education?Refer to the EIPS Parent Engagement overview for examples of involvement and engagement opportunities that help support student success.



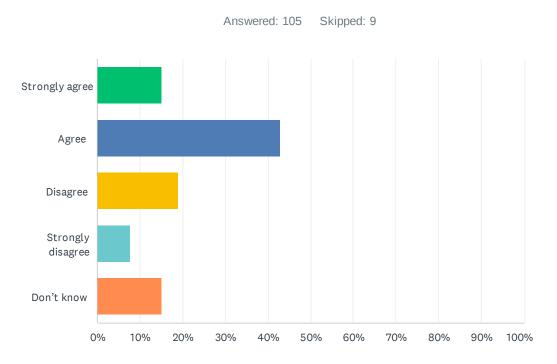
ANSWER CHOICES	RESPONSES	
Strongly satisfied	11.43%	12
Satisfied	63.81%	67
Dissatisfied	8.57%	9
Strongly dissatisfied	0.00%	0
Don't know	16.19%	17
TOTAL		105

Q21 Teachers keep me informed about my progress and achievement in my courses.



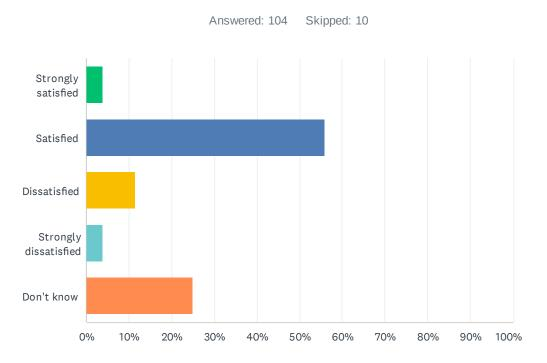
ANSWER CHOICES	RESPONSES	
Strongly agree	12.38%	13
Agree	58.10%	61
Disagree	21.90%	23
Strongly disagree	1.90%	2
Don't know	5.71%	6
TOTAL		105

Q22 I can openly and honestly communicate with teachers, staff and students at my school.



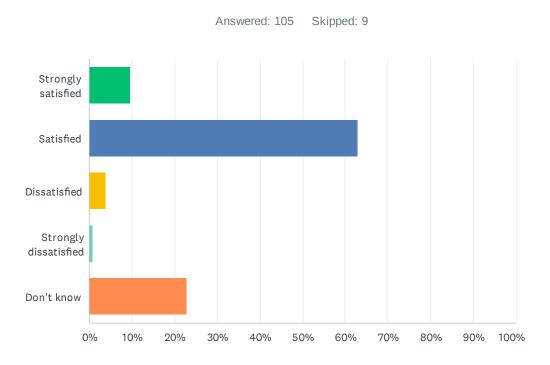
ANSWER CHOICES	RESPONSES	
Strongly agree	15.24%	16
Agree	42.86%	45
Disagree	19.05%	20
Strongly disagree	7.62%	8
Don't know	15.24%	16
TOTAL		105

Q23 How satisfied are you with the Division's commitment to engaging stakeholders—including students—about matters that affect decision-making and public education?



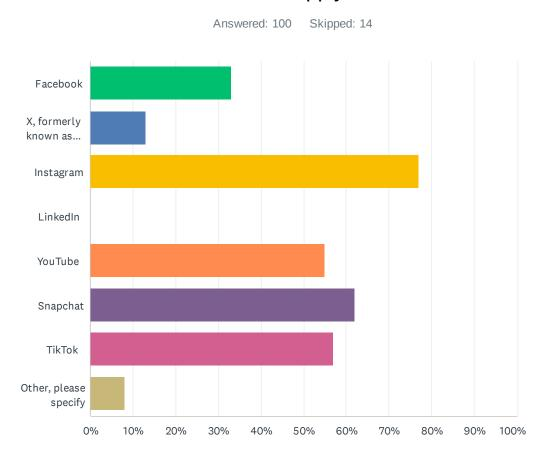
ANSWER CHOICES	RESPONSES	
Strongly satisfied	3.85%	4
Satisfied	55.77%	58
Dissatisfied	11.54%	12
Strongly dissatisfied	3.85%	4
Don't know	25.00%	26
TOTAL		104

Q24 How satisfied are you with the Division's commitment to advocating for public education?



ANSWER CHOICES	RESPONSES	
Strongly satisfied	9.52%	10
Satisfied	62.86%	66
Dissatisfied	3.81%	4
Strongly dissatisfied	0.95%	1
Don't know	22.86%	24
TOTAL		105

Q25 The Division and schools often share news and information on social media. Which of the following social media platforms do you use? Check all that apply.



ANSWER CHOICES	RESPONSES	
Facebook	33.00%	33
X, formerly known as Twitter	13.00%	13
Instagram	77.00%	77
LinkedIn	0.00%	0
YouTube	55.00%	55
Snapchat	62.00%	62
TikTok	57.00%	57
Other, please specify	8.00%	8
Total Respondents: 100		

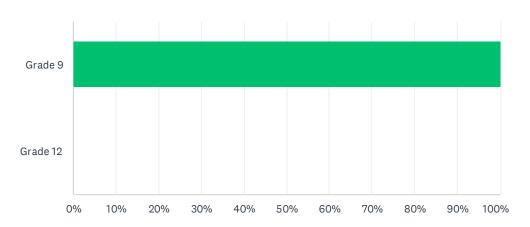
#	OTHER, PLEASE SPECIFY	DATE
1	I don't use social media for mental health reasons	3/7/2024 2:31 PM
2	iMessage	3/7/2024 11:55 AM

2023-24 EIPS Annual Feedback Survey: For Students

3	none	3/7/2024 11:51 AM
4	on the site	3/7/2024 11:00 AM
5	posters around the halls	3/7/2024 10:59 AM
6	pintrest	3/7/2024 10:59 AM
7	None.	3/7/2024 10:54 AM
8	that's all	3/7/2024 9:43 AM

Q26 What grade are you currently in?

Answered: 105 Skipped: 9



ANSWER CHOICES	RESPONSES	
Grade 9	100.00%	105
Grade 12	0.00%	0
TOTAL		105